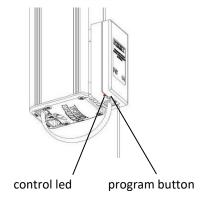
FOREST MULTI RECEIVER CLICK ON - 5201001362



TECHNICAL SPECIFICATION:

- powered by Shuttle M
- connect to port 1 of the Forest Shuttle M
- working temperature -10°C +50°C
- controlled by Forest Remote controls and Forest Wall Switch RF



DELETE ALL PREVIOUS

PROGRAMMED CHANNELS:

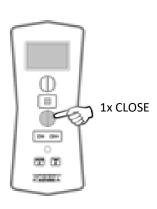


Do not mount within 1 meter from other equipment and receivers. This will interfere with the receiver.



press program button, led will light up

select (to be cancelled) channel and press CLOSE button



on receiver: led will blink once and will go off

REMOVE PROGRAMMED CHANNEL:



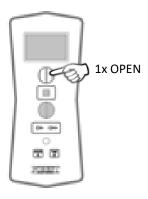
press and hold the program button for 10 seconds until control led starts blinking

press program button, led will light up

PROGRAMMING WALL SWITCH

TO CLICK-ON RECEIVER:

hold the wall switch within 2 meter from receiver. Select channel and press OPEN button



on receiver: led blinks 3 times and will go off